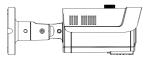
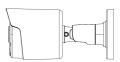
Analog Camera Quick Guide

rekor HD

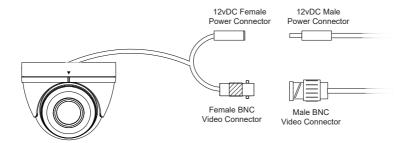








Camera Connection Example



Please Note: The Power & Video connections are not to be exposed to moisture, therefore the connections are to be made internally or housed in a suitable ingress protected box.

The latest product manuals and software is available online:



https://www.espuk.com/technical_support/

Health & Safety

This unit must be installed by a suitably qualified person. Please ensure that all installations comply with the current IEE regulations. For reasons of space and clarity not every system has been included and the diagrams have been simplified. The product is not user serviceable. Do not dismantle this product.

Due to our policy of continuous product improvement and development, the specifications in this guide may be subject to change without prior notice.



Elite Security Products Unit 7, Target Park, Shawbank Road, Lakeside Redditch B98 8YN



Telephone:01527 51 51 50 Fax:01527 51 51 43

Email: info@espuk.com Web: www.espuk.com

E&OE - Errors and omissions excepted. C21